

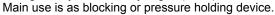
Characteristics

TYPE	SIZE	MAX FLOW	MAX PRESSURE	CRACKING PRESSURE	LOCKING TORQUE	WEIGHT
IRR-18	1/8" Gas	10 l./min.		0.5 bar	7 Nm	0.003 Kg
IRR-14	1/4" Gas	20 l./min.			15 Nm	0.007 Kg
IRR-38	3/8" Gas	50 I./min.	350 bar		20 Nm	0.015 Kg
IRR-12	1/2" Gas	80 l./min.			40 Nm	0.023 Kg
IRR-34	3/4" Gas	120 l./min.			50 Nm	0.050 Kg

Description

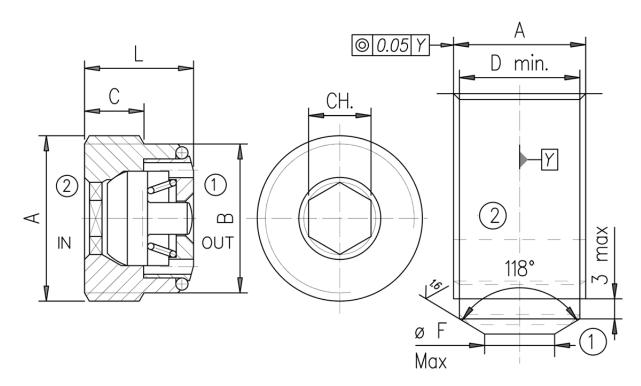
The valves type IRR are screw-in, direct-acting, poppet-type, in-line check valves. They have a compact shape which makes them suitable for use in manifolds.

They allow oil passage from "2" to "1" and stop it in the opposite direction. The poppet and seat are hardened and ground to guarantee seal and service life. External surfaces are oxide burnished to increase the protection degree to corrosion. All the valves parts are made in high strength alloy steel. Cavity is gas (BSP).





Valve cavity - Dimensions



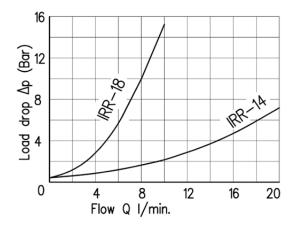
TYPE	Α	В	С	D	F	СН	L
IRR-18	1/8" Bsp	8.5	3.9	8.7	5	4	8
IRR-14	1/4" Bsp	11.5	5.5	11.6	7	6	10.2
IRR-38	3/8" Bsp	14.9	7	15.1	9	8	11.7
IRR-12	1/2" Bsp	18.7	7.9	18.8	12	10	13.5
IRR-34	3/4" Bsp	24	11.5	24.3	18	10	17.1

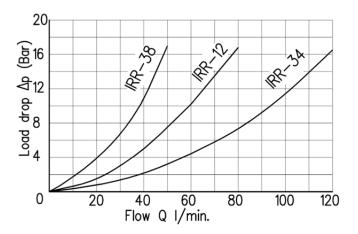
1/2 **L12 03/16**

CARTRIDGE CHECK VALVE



Diagram





Installation rules

- Installation: no orientation restrictions
- Fluid to be used: hydraulic oil in compliance with DIN 51524, viscosity between 30 and 100 mm²/s (cSt) at 40°C
- Recommended filtration: 25µ
- Hydraulic fluid temperature : from 20° a +75°C

Ordering code

<u>IRR</u> - *

Size: 18=1/8"BSP 14=1/4"BSP 38=3/8"BSP 12=1/2"BSP 34=3/4"BSP

Cartridge check valve (Cracking pressure: 0,5 Bar)

2/2 L12 03/16